## UTEP DON HASKINS CENTER TECH SHEET

#### **Sta ging**

- (8) SICO (4' X 4') Decks
- (90) StageRight (4' x 8') Decks
- (50) SICO (4' X 8') Decks
- (16) ME 3750 Rolling Risers 8' x 12' x 48" x 78"
- (19) SICO Fold Set Support, 4' x 8' x 24" 32"h
- (32) SICO Fold Set Support, 4' x 8' x 48" 76"h
- (8) SICO Fold Set Support, 4' x 4' x 16" 24"h
- (4) SICO Fold Set Support, 4' x 8' x 48"- 76"h
- (2) SICO Fold Set Support, 4' x 8' x 24" 32"h
- (2) 2-step riser stairs
- (4) 3-step riser stairs
- (2) 4-step riser stair
- (2) 5ft Step SICO stairs
- (2) 6ft Stage Right stairs
- (9) Stage Right Z -HD 4' X 8' ,24"
- (4) Stage Right Fold & Roll Riser 4' x 8',24"
- (9) Stage Right 4'x8', Reversible with Black TechStage 0.095"/Black Carpet Anodized Edge
- (2) Folding Adjustable 48"-78", 8 step

#### Floor (see "Map A")

- Floor Dimensions 127' x 84'
- Floor is cut in at four corners, which affects clearances at upstage corners and FOH.

#### Rigging (See "Map B")

- Main Beam Height 54'
- Rigging Grid Height 62' (6' x 7' boxes)
- Capacity 50,000lbs per main beam, 5,000lbs per point
- Center-Hung 16'x16' speaker cluster (28'x 24' grid opening)

#### Power

#### **Show Power**

- 800A, 208v 3PH Located at the bottom of tunnel on SL side (50' to USC)
- Can be broken out into any combination up to 800A
- 200A service at FOH is part of this 800A breaker
- Isolated 400A, 208v 3PH Located at bottom of tunnel on SL side (50' to USC)
- 200A, 208v 3PH Located mid-tunnel, SL side (100' to USC)

#### **Outside Power - Loading Area**

- 200A, 208v 3PH Located top of tunnel, SR side (200' to USC) \*See note below\*
- This can be broken out into (2) 100A, 208v 3PH Located top of tunnel on SL side
- Combination of use can not exceed 200A
- 100A, 208v 3PH Located top of tunnel on SR side
- 50A, Single Phase Located top of tunnel on SR side
- 30A, 3 Phase Twist Lock Located top of tunnel on SR side

#### **Production Lot Shore Power**

- 200A, 120v/208v Main Lug Connection
- Can be broken out into (4) 50 A twist lock Single Phase connections
- (2) 20A Duplexes

#### **Catering Power**

50A, 208v Single Phase Located outside the tunnel on SL side by generator fence

#### **Load In/Load Out** (see "Map D")

- Loading door 16'H x 20'W
- Tunnel Dimensions 220' X 20'
- No Dock
- Trucks can be unloaded/loaded in driveway at top of tunnel (2 at a time), or a single truck can come down the tunnel.
- Buses and trucks park across the street from arena (Lot GR5), 1-100A, 208v, 3PH power service available (lugs)

For larger shows, trucks can be unloaded/loaded as "parking lot party" and can park in the road during this process. Street can be closed for load in/load out in order to facilitate but must reopened after load in until doors for the show open, then can be closed again for load out truck positioning through load out

#### **Dressing rooms** (See "Map E" map)

- Dressing Room 1
  - 225 Sq.Ft; (2) Urinals, (2) Sinks, (2) Stalls, and (1) Group shower
- Dressing Room 2
  - 312 Sq.Ft; (2) Urinals, (2) Sinks, (2) Stalls, and (1) Group shower
- Dressing Room 3
  - 126 Sq.Ft; (1) Urinal, (2) Stall, and (1) Single shower
- Dressing Room 4
  - 341 Sq. Ft; Shares restroom with room 2
- Dressing Room 5
  - 113 Sq.Ft; (1) Stall, (1) Sink, (1) Single shower
- Dressing Room 6
  - ° 263 Sq.Ft; (2) Urinals, (2) Sinks, (2) Stalls, and (1) Group shower
- Dressing Room 7
  - 795 Sq.Ft; (2) Urinals, (2) Sinks, (2) Stalls, and (1) Group shower
- No in house furniture

#### **Catering** (See "Map F")

- Refrigerators, Ice machine, tables and chairs available.
- Gordon Family Courtside Club (max capacity 134)
  - (4) High Cocktail tables
  - (15) High Cocktail chairs
  - (7) Low Top tables
  - (28) Low Top chairs
  - (10) Couch chairs
  - (1) Couch
  - (3) Coffee tables

- This space is a no-road cases room
- Furniture must remain in the space as is

#### **Spotlights**

• 4 Lycian Superstar 2.5 Xenon

#### General Info

push,

- FOH is typically set side by side to maximize floor space.
- Rule of thumb for fork lifts 1 fork per set of loaders, 1 for bottom of tunnel, 1 to push gear up tunnel for load out is the recommended method. (example: 12 loaders 3 forks, 1 for tunnel
- 1 for bottom of tunnel to fork off stage = 5 Total
- No ADA access to floor other than from tunnel, so all ADA patrons must enter via load in tunnel and shows must maintain a minimum of 4' ADA clearance on both sides of stage.

#### For Production Advance, please contact:

**General Manager:** JORGE VAZQUEZ **Booking Director**: JORGE VAZQUEZ

**Phone:** (915) 747-7467 **Phone**: (915) 747-7467 Email: vazquezj@utep.edu **Email:** vazquezj@utep.edu

**Ticketing Director:** JULIO DE LA VEGA FOH/Marketing Manager: BRANDON MARTINEZ

> **Phone:** (915) 747-6681 **Phone**: (915) 747-5623 Email: jdelavega@utep.edu Email: bgmartinez4@utep.edu

**Production Advance/CAD: RICKY NICHOLS BOH/Operations Manager** EFREN LICON **Phone:** (915) 747-6228 **Phone**: (915) 747-5699

**Email:** rlnichols@utep.edu Email: elicon10@utep.edu

Security/ Production Assistant Director: EVAN RUIZ Local Catering: MARY BARRAZA - ENCORE CATERING

> **Phone:** (915) 747-6225 **Phone**: (915) 731-0215

Email: ecruiz@utep.edu Email: mary@encorecateringco.com

Merchandise/Concessions: JIM HARRISON - EVENT MERCH Local Labor/AV: STEVE LIGORIO

**Phone:** 2145021760

**Email:** jim@heventmerch.com

Additional Merch/Concessions: GINA SANCHEZ - EVENT MERCH

**Phone:** 2142677169

**Email:** gina@heventmerch.com

**Settlement:** LINDA BRASWELL

**Phone:** (915) 747-7468 Emailv | Ibraswell@utep.edu Runners: ERIKA ARELLANO – Upstage

Email: southcoastaudio@mac.com

**Phone**: (915) 497-8698

**Phone**: (915) 562-0131

• Venue does not source vehicles, must go direct for securing vans/vehicles. • If Runner Payment is to be through

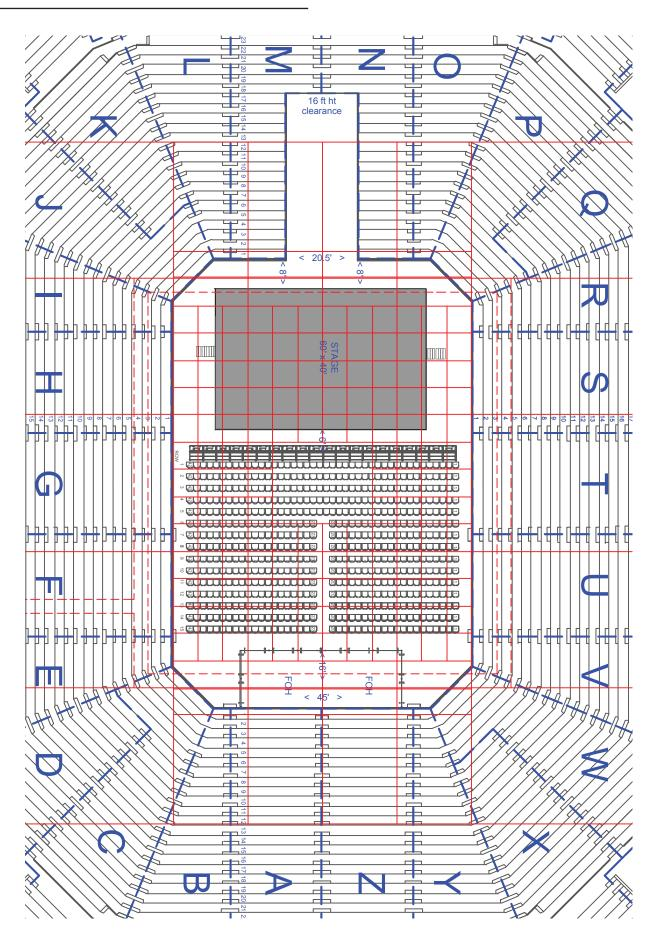
settlement, prior advance notice

needs to be made.

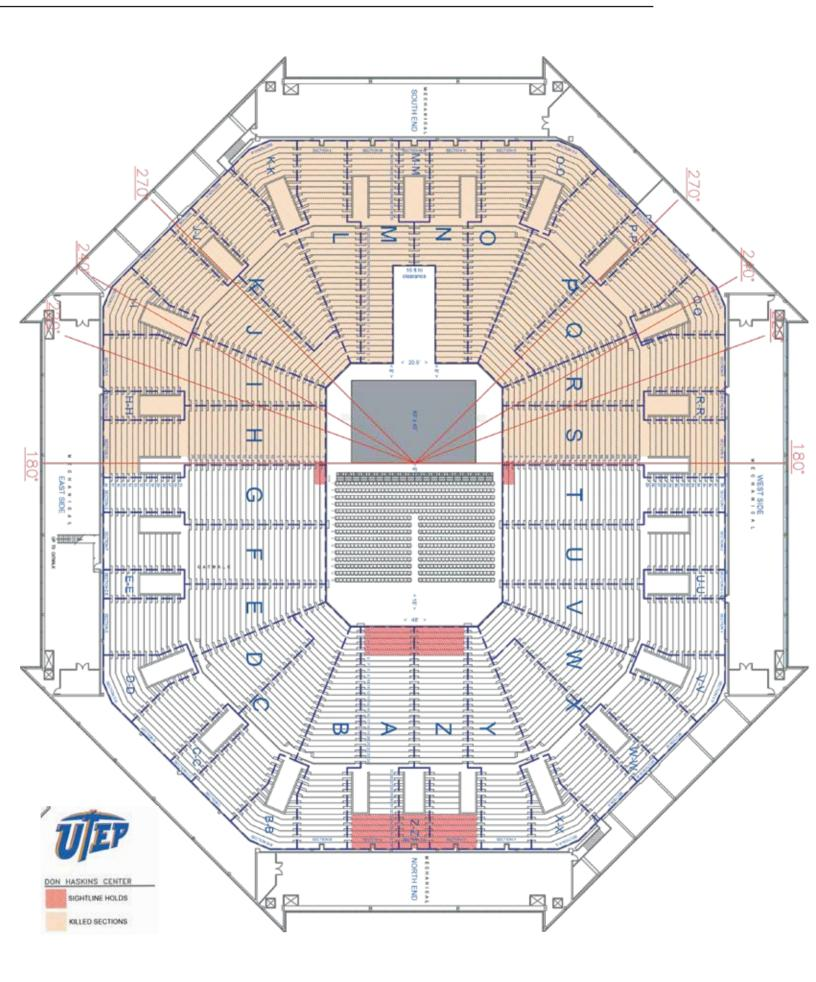
#### Always CC Jorge Vazquez for TICKETING and also CC:

Brandon Martinez - bgmartinez4@utep.edu Julio de la Vega - jdelavega@utep.edu Ana Ruiz - akruiz@utep.edu

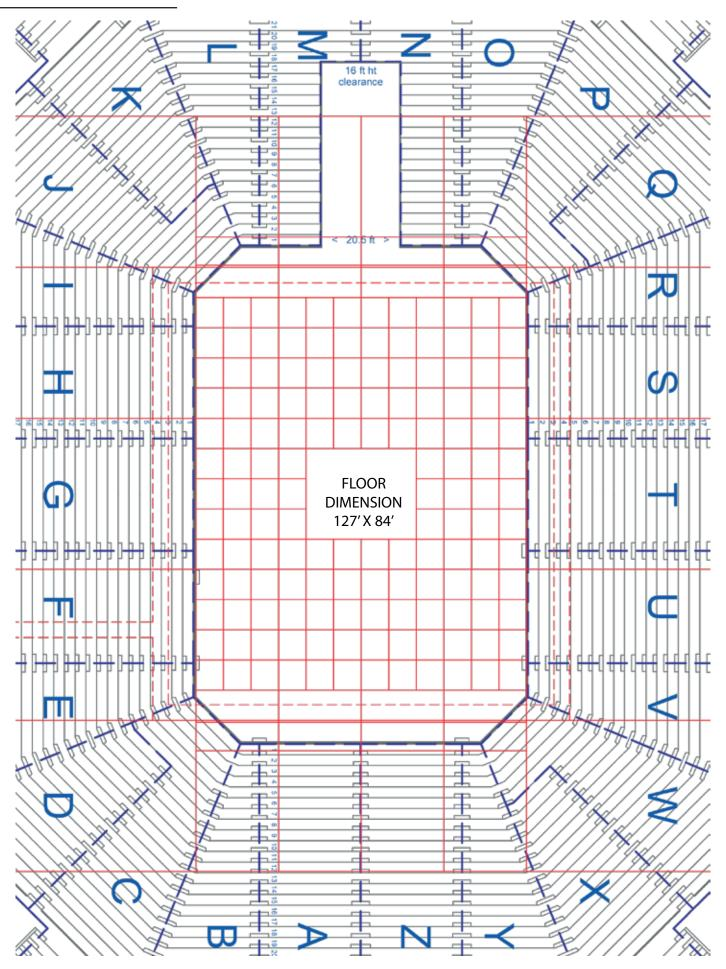
### MAP A STANDARD STAGE & FOH LAYOUT



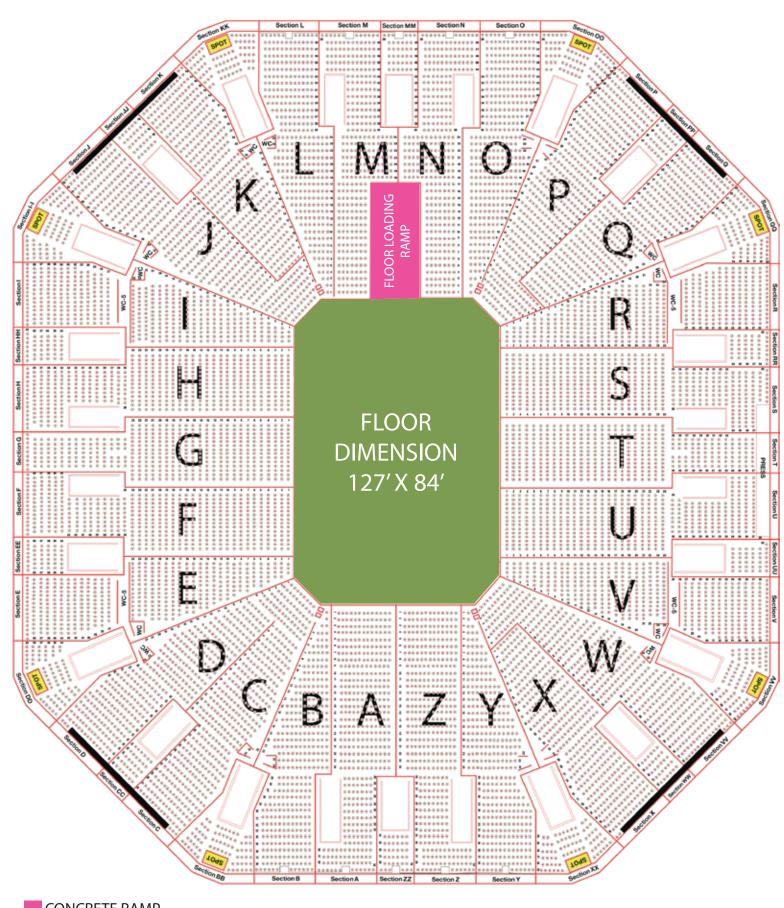
## MAP A (continued) STANDARD 40X60 STAGE WITH 180 SIGHTLINE



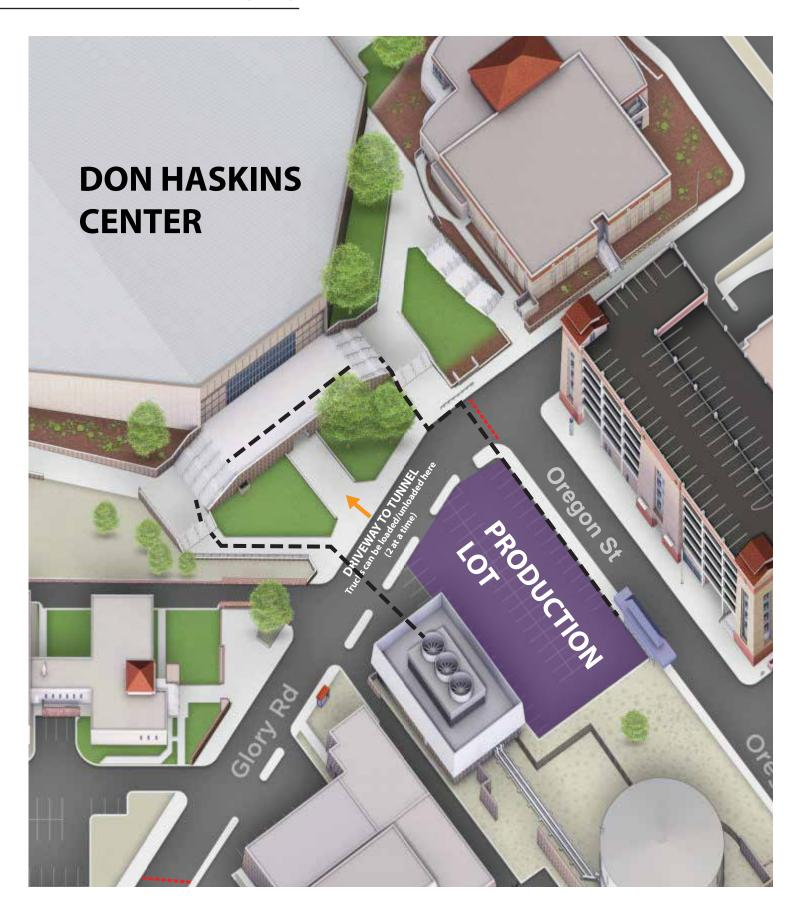
## MAP B RIGGING GRID



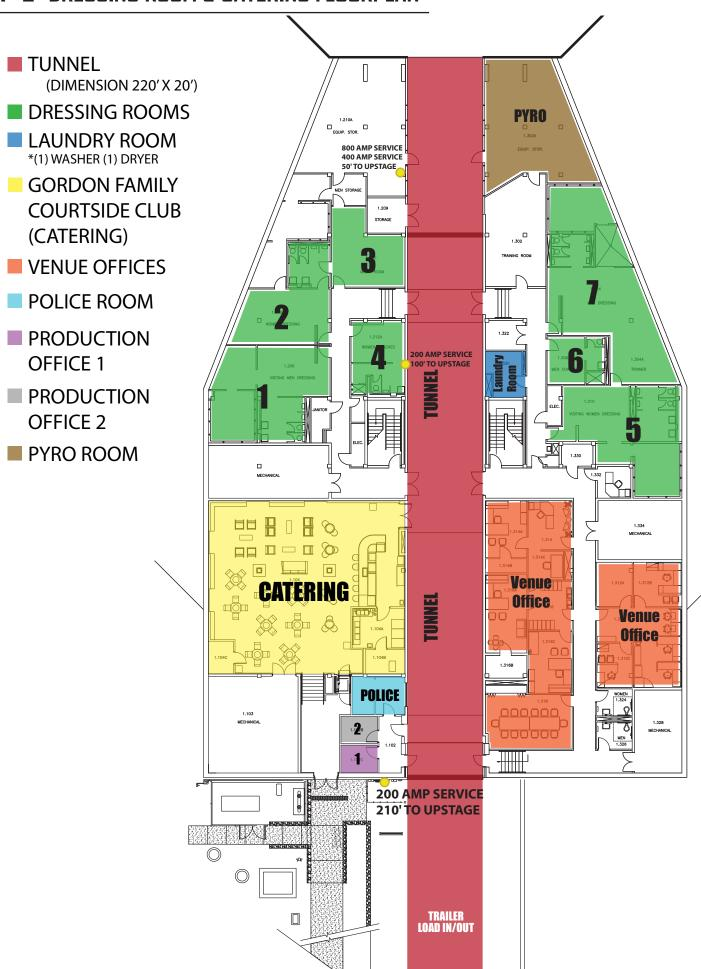
## MAP C VECTOR SEATING MAP WITH FLOOR



CONCRETE RAMP
CONCRETE FLOOR
SPOTLIGHTS LOCATIONS



## MAP E DRESSING ROOM & CATERING FLOORPLAN





Dressing Room 1, 2, 3, 4 Corridor




Dressing Room 1 Furnished



**Dressing Room 1** 



Dressing Room 2 Back View



Dressing Room 2 Entrance View



Dressing Room 2 Side View



Dressing Room 2 Furnished



Dressing Room 3 Back View



Dressing Room 3
Entrance View



Dressing Room 3 Furnished



**Dressing Room 4** 




Dressing Room 5, 6, 7 Corridor



**Dressing Room 5** 



Dressing Room 5 Side view



Dressing Room 5 Furnished



**Dressing Room 6** 



Dressing Room 7
Extra Back Room View



Dressing Room 7 Side View



Dressing Room 7 Furnished



Dressing Room 7 Room



















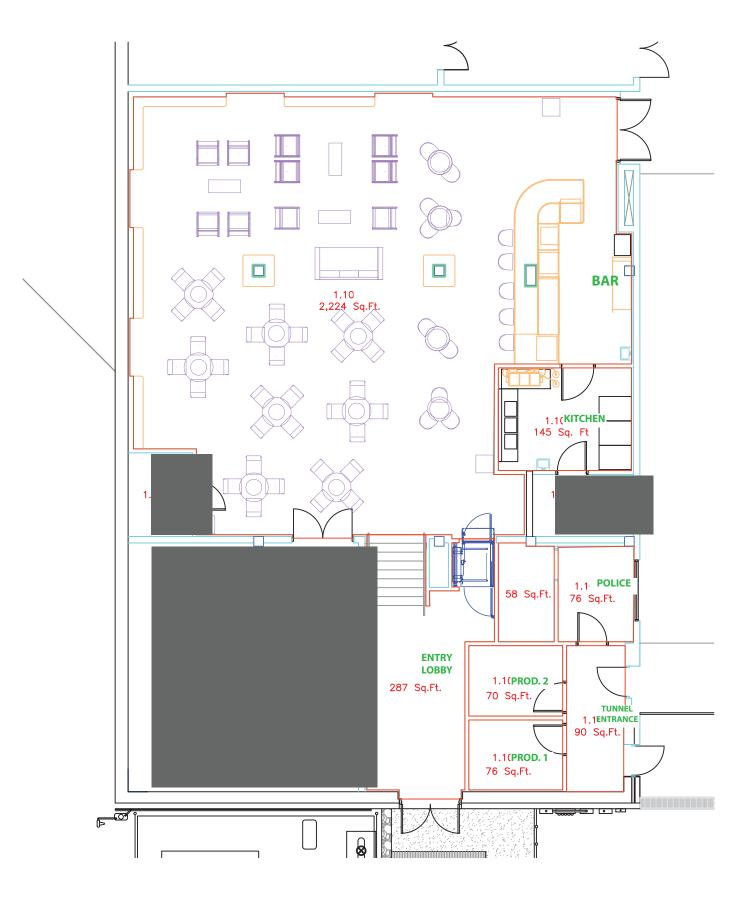
**Top Tunnel Entrance** 



**Mid Tunnel Entrance** 

# MAP F CATERING/HOSPITALITY FLOOR PLAN (Capacity 134)

- This space is a no-road cases room
- Furniture must remain in the space as is
- MECHANICAL ROOMS (not usable)



# 1-5 SIDE STAGE DISTANCE FROM FLOOR TO ROWS

